

# Alfa Laval SaniMidget

# Rotary Spray Head

#### Introduction

The Alfa Laval SaniMidget is a rotary spray head tank cleaning machine for hygienic environments. Designed to clean tanks from 1 -  $10~{\rm m}^3$ 

The Alfa Laval SaniMidget minimizes the consumption of water and cleaning media. Easy to customize to meet customer requirements, the SaniMidget allows companies to spend less time cleaning and more time producing.

#### Application

The Alfa Laval SaniMidget is designed for the removal of residues from hygienic tanks across the dairy, brewery, distillery, beverage, food, IBC (intermediate bulk container), personal care and many other industries.

# Benefits

- 40% faster cleaning = more time for production
- · Saves up to 40% of your cleaning cost
- Dynamic cleaning performance and 360° full wetting
- Easy to retrofit traditional spray balls to a more economical solution

# Standard design

Different choice of spray pattern suitable for various applications and tank designs, ranging from simple tanks to more complex tanks with structure such as agitator and baffles. The SaniMidget is lubricated by the cleaning media.

### Working principle

The flow of the cleaning media causes the head of the Alfa Laval SaniMidget to rotate, and the fan-shaped jets layout a swirling pattern throughout the tank or reactor. This generates the wetting/impact needed for the efficient removal of the residual product; the cascading flow covers all internal surfaces of the vessel.



#### Spray Pattern







180° dow

## Certificates

2.2 material certificate, Q-doc and ATEX.







#### TECHNICAL DATA

| TECHNICAL DATA  |  |
|---|--|
|   |  |
| Lubricant:  | Self-lubricating with the cleaning fluid |
| Wetting radius:   | Max. 3 n                                 |
| Impact cleaning radius:                                   | Max. effective 1.4 n                     |
| Pressure  |  |
| Working pressure:   | 1-3 ba                                   |
| Recommended pressure:                                     | 2 ba                                     |
| PHYSICAL DATA   |  |
| Materials   | AISI 316L (UNS S31603). PTFE             |
| * FDA compliance 21CFR§177                                |  |
| Clip parts:   | 316                                      |
| Standard Surface finish                                   |  |
| exterior:   | Ra 0.5 <b>µ</b> m                        |
| internal:   | Ra 0.8µm                                 |
| Temperature   |  |
| Max. working temperature:                                 | 95 °C                                    |
| Max. ambient temperature:                                 | 140 °C                                   |
| Weight  |  |
| Thread and clip-on:                                       | 0.30 kg                                  |
| On pipe:  | 0.55/0.90 kg                             |
| Connections   |  |
| - Weld-on: 1" ISO 2037, or DN25 DIN11850-R2, or 1" BPE US |  |

#### Caution

Avoid hydraulic shock, hard and abrasive particles in the cleaning liquid, as this can cause increased wear and/or damage of internal mechanisms. In general, a filter in the supply line is recommended. Do not use for gas evacuation or air dispersion. For steaming we refer to the manual.

# Qualification Documentation

# Documentation specification

Equipment Documentation includes:

- Clip-on: 1" ISO 2037, or DN25 DIN11850-R1 or R2, or 1" BPE US

- EN 1935/2004 DoC
- EN 10204 type 3.1 inspection Certificate and DoC
- FDA DoC

Q-doc

- GMP EC 2023/2006 DoC
- EU 10/2011 DoC
- ADI DoC
- QC DoC

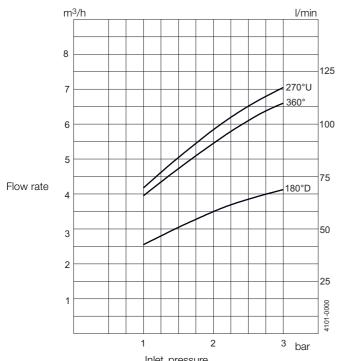
ATEX approved machine for use in explosive atmospheres.

Catagory 1 for installation in zone 0/20 in accordance with Directive 2014/34/EU

ATEX

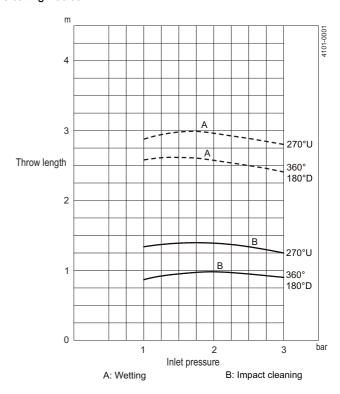
II 1G Ex h IIC 85°C ...175°C Ga II 1D Ex h IIIC T85°C ...T140°C Da

#### Flow Rate



Inlet pressure For clip-on models, the flow rate is increased by approx. 0.5  $\,\mathrm{m}^3/\mathrm{h}.$ 

# Cleaning Radius

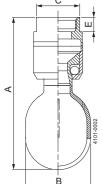


# Thread

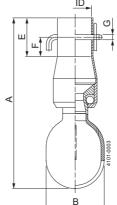
TH

3/4"Rp (BSP)

3/4" NPT



Clip-on

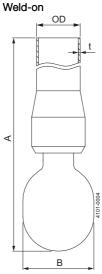


ID

ISO: **ø**25.3 mm BPE US: **ø**25.7 mm DIN Range 1: ø28.3 mm DIN Range 2: ø29.3 mm

Dimensions

mm



OD x t

ISO: ø25 x 1.2 mm BPE US: ø25.4 x 1.65 mm DIN Range 1: ø28 x 1 mm DIN Range 2: **ø**29 x 1.5 mm

| Туре    | Α                | В           | С  | Е  | F  | G  |
|---------|------------------|-------------|----|----|----|----|
| Thread  | 102              | <b>ø</b> 45 | 30 | 10 |    |    |
| Clip-on | 133.5            | <b>ø</b> 45 |    | 30 | 15 | ø4 |
| Weld-on | 120.5, 500, 1000 | <b>ø</b> 45 |    |    |    |    |

Alfa Laval reserves the right to change specifications without prior notification.

# How to contact Alfa Laval