

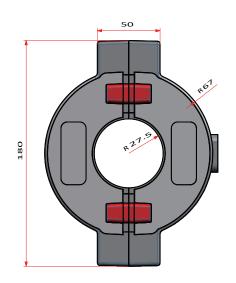
LZCK-55

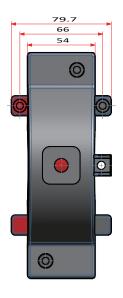
Outdoors Split Core Current Transformer

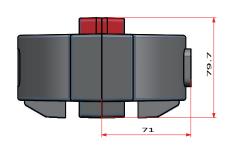
LZCK series current transformers are applicable for AC power system 35kV and measurement of current of power supply equipment below 10KV also can be used for microcomputer protection. This type of current transformer employs imported silicon steel which with high permeability as magnetic material, has the characteristics of Small magnetic circuit loss and can be split, its semicircular core and secondary windings employ high quality epoxy resin vacuum, sasting in plastic-case which is flame retardance anti-moisture, stable performance, no maintenance.



Outline drawing







Parameters

Technical parameters	
Standards	IEC60044-1; IEC 61869-2; NTC 2205; GB1208-2006; ANSI C57.13
Accuracy Class	0.5S, 0.5%, 1%, 3%
Range of primary rated current	100-1500A



Technical parameters - continued	
Range of Rated load	≤10VA
Rated frequency	50/60Hz
Rated secondary current	5A or 1A
Rated short-time thermal current	40kA, 1S
Rated continuous thermal current	150%l1n
Secondarywindingpowerfrequencywith standvoltage	3kV, 1min
Safety Factor Rating	(FS) <10
Output signal	1A, 5A, 333mV, 1V or 5V(customized)
Cable length	2.5m, 5m, 10m(customized)

Flame retardant ABS plastic shell inside, jaw waterproof apron.

Mechanical parameters			
Aperture (mm)	Ф55		
Dimensions (W×D×H) (mm)	180×138×52		
Weight (kg)	2		
Working conditions			
Operating temperature	-35°C to +65°C, average not exceeding +40°C		

-40°C to +70°C

Ingress Protection	IP65		
Environment	outdoors or indoors		
The Height of above sea level	0-3000m		
Conditions	No existence of severely begrimed, erosive and		
	radioactive gas in the air. Continuous working under		
	the rated current is allowed.		

Selection guide

Storage temperature

Model	Primary rated current	Rated load	Aperture (mm)	Description (mm)	Weight (kg)	Materia I	Water-proof
LZCK-55	100-1500A	≤10VA	ф55	180×138×52	2	PC	IP65
LMCK185-10	300-3000A	≤25VA	ф185	350×283×55	4.5	PC	IP65
LZCK310-10	300-600A	≤10VA	ф50	ф50 х ф110 х 32	1	Resin	silicon case (option)
LZCK322-10	30-600A	≤10VA	ф50	ф50 х ф110 х 52	1.6	Resin	silicon case (option)
LZCK350-10	20-600A	≤25VA	ф50	ф50 х ф110 х 105	3.1	Resin	silicon case (option)
LZCG530-10	30-600A	≤20VA	ф45	ф45 х ф120 х 65	5	Resin	silicon case (option)