XEBULA

Pico Plus



The Xerafy Pico Plus relies on high-performance engineered polymer to offer the smallest and most rugged RFID on-metal tag to industrial applications where critical and potentially hazardous situations require reliable identification of assets. The IP68 rated tag achieves stunning read ranges and can be attached to hand tools, equipments and medical devices.



Powerful on-metal performance









- Manufacturing Hand Tools and Equipments
- · MRO Tool Tracking
- Military Equipments Tracking

LEARN MORE >

Performance Characteristics

Read range $(handheld)^1$	Up to 7 ft (2 m)
Read range (fixed) ¹	Up to 10 ft (3 m)
Polarization	Linear
Attachment	3M 9495 LE Adhesive

1. Performance based on standard testing methodologies. Performance may vary depending on environmental factors and reader output power.

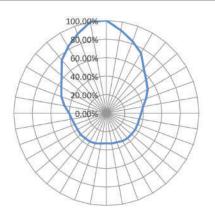
RF protocol	EPC global Class 1 Gen2	
Frequency	902-928 (US) ; 865-868 (EU)	
IC type (chip) ¹	Alien Higgs-3	
Memory ²	96-EPC bits, 64-bit unique TID, 512 -bit user memory	
Material	High-performance engineered polymer	

Functional Specifications

1. The chip data retention is up to 50 years, based on chip operating under general environment conditions.

 EPC and User Memory can be re-programmed, password protected, or permanently locked. TID is locked and unique at the point of manufacturing.

Radiation Pattern





10.9 mm

Environmental Specifications

Operational temperature	-30°C to +85°C
Survival temperature	-40°C to +150°C (long term)
Peak temperature	+200°C
IP rating	IP68
Shock (drop)	3 ft (1 m) to concrete/granite
Vibration	MIL-STD-810G

Industry Compliance

Yes

Compliant 1 year

EU Directive 2011/65/EU

RoHS

ATEX/IECEx

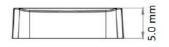
Warranty

CE

FI OUUCI DIMENSIONS and Weight	
Dimensions (in)	0.70 x 0.43 x 0.20
Tolerance	+/- 0.012
Dimensions (mm)	17.70 x 10.90 x 5.00
Tolerance	+/- 0.3
Weight	0.07 oz (2 g)

Product Dimensions and Weight

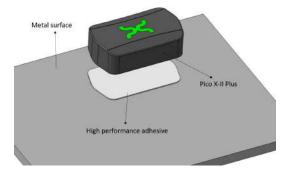




Installation Instructions

Order Information		
X3110-US101-H3	Pico Plus US	
X3110-EU101-H3	Pico Plus EU	
Optional service	Encoding / Printing / Laser Etching	





To obtain the maximum adhesion, the following steps should be taken:

1.Clean surface using Isopropyl alcohol, or equivalent solvent to ensure the surface is free of dirt, dust, oil, and other debris that may affect adhesion.

2.Peel adhesive liner from the back of the tag, ensuring the adhesive is not contacted.

3.Place tag in desired location and firmly apply even pressure for up to 30 seconds.

4.To ensure proper curing of adhesive, allow ample cure time of up to 12 hours before being handled.

About Xerafy

Xerafy designs and manufactures the world's toughest RFID tags to power Industrial IoT applications in Aerospace, Oil & Gas, Automotive, Healthcare and Manufacturing. For Product inquiries: <u>sales@xerafy.com</u> Singapore | China | US | UK

GO TO WEBSITE>